






12'X36' SHED ROW | with 12'x12' center tack room





10'X24' RUN-IN | with 8' overhang














12'X40' SHED ROW | with 10' overhang







12'X40' SHED ROW | stained and metal roof







Sustom Built Du-Site

24'X48' BARN | with two horse stalls and storage



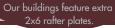




Farden Style Storage Sheds feature 10" overhangs and a steeper roof pitch




10'X16' GARDEN STYLE STORAGE SHED transom window, metal roof and arched door





8'X12' GARDEN STYLE STORAGE SHED | stained with metal roof



0'X12' GARDEN STYLE STORAGE SHED stained with metal roof

Construction Specifications

Foundation: 6x6 Pressure Treated Skid 31/2"x31/2" and 2"x31/2" Oak Framing: 1x10 White Pine Board and Batten, Siding: Tongue & Groove Siding or 29 Gauge Metal Interior Kickboards: 1x8 Oak or 2x8 Tongue & Groove Southern Yellow Pine 2x4 Spruce Rafters Cedar Shake Shingles Roof: 1/2" Radiant Barrier Sheathing 29 Gauge Metal Optional Cupola 30 Year Asphalt Shingles

Asphalt Shingles







Oxford Grey



*Virginia Slate

Autumn Brown



Rustic Slate

*Olde English Pewter

Black Walnut Colors may vary from printed material





Aged Wood

*Rustic Redwood



*Weathered Wood

Slatetone Grey

*Stock Colors

Quality Features & Options



4'x7' Dutch Doors Include heavy duty powder coated strap hinges & decorative hardware.



Decorative Horse Latch

Wooden 6 Lite Window



Aluminum Window



Gable Vent



Standard Cupola



Dovetail Cupola

Metal Roofing and Siding



Wood Stain





6'X10' HAY FEEDER | Easy to move hay feeder features powder coated corner brackets